
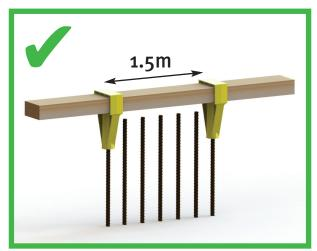
APPROVED INSTALLATION GUIDANCE



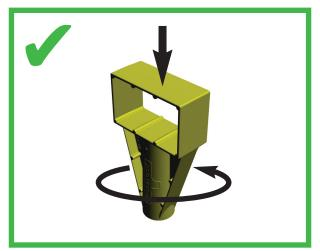
To ensure the ultimate protection from the WISAblock[™] system, please follow the guidance below:



Only use 4x2 timber (Steel tubes prohibited)




Place blocks 1.5m apart



Apply the block using a twist and push down action



Do not use as a working platform



Damaged blocks must be replaced immediately



APPROVED INSTALLATION GUIDANCE